

# **IMAGINE SQUARE TRIMLESS**

| A35401- |  |
|---------|--|
|---------|--|

Temperature (Diamond)

(Triangle)

Options

1.To build a product code in our configurator select the specify button on the base model # product page

2. To build a manual product code on this datasheet choose from the options listed below in blue font and add the suffix to the base model #

### **GENERAL**

Series: Imagine Subseries: Imagine Square Brand: Prolicht Division: Architectural Mounting Type: Trimless Mounting Location: Ceiling

Subcategory: Spots **PHYSICAL** Shape: Square Length (mm): 220 Length (in): 8 11/16 Width (mm): 220 Width (in): 8 11/16 Height (mm): 174 Height (in): 6 1/8 Ceiling Thickness (mm): 10 / 12.5 / 15 / 25 / 30 Ceiling Thickness (in): 3/8 or 1/2 or 9/16 or 1 or 1 3/16

Min. Recessing Depth (mm): 145 Min. Recessing Depth (in): 5 11/16

Light Distribution: Adjustable / Direct

Weight (kg): 2.21 Weight (lbs): 4.86

Fixture Finish: SSR / BKV / CWI / CRY / HAB / LAG / UFT / ITA / RUA / RUR / MIC / FTG / MYG / TWT / LOD / PUS / FRO / FUP / KIA / POP / BLS / SPG / MEY / GOH / GUM / CHC / COM / ABZ / JAG

Fixture Material: Aluminum Die Cast

Cut-out Measurements: 225mm / 8 7/8" x 225mm / 8 7/8"

Upon Request: Unique Sizes

### **ELECTRICAL**

Lamp Type: LED (Zhaga Standard)

Input Wattage (W): 23.1

Total Output Wattage (W): 18.7

Dimming: Tri-Mode (Non-Dimming and Phase Dimming (120Vac only) and 0-10V Dimming)

Driver Included: No

Driver Location: Recessed Housing

Driver Type: Constant Current - Universal

Driver Class: Class 2

Housing: See components

Input Voltage (V): 120 - 277

Constant Current (MA): 500

LED

### Number of LEDs: 1

Color Temperature (°K): 2700 / 3000 / 3500 / 4000

Max. Delivered Lumen (lm): 1490 / 1530 / 1607 / 1640

CRI: >90 CRI

Lamp Life (hrs): 50000

**Upon Request: Special Color Temperature** 

Reflector°: 20 / 40 / 60


Adjustability: Rotational 355°; Tilt 45°

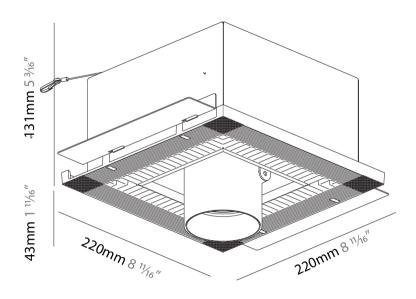
Upon Request: Special Beam Angles

### **RATINGS AND CERTIFICATIONS**

Entified By: Certified for North American Standardsww.zaneen.com

**PROJECT** TYPE SPECIFIER QUANTITY DATE



















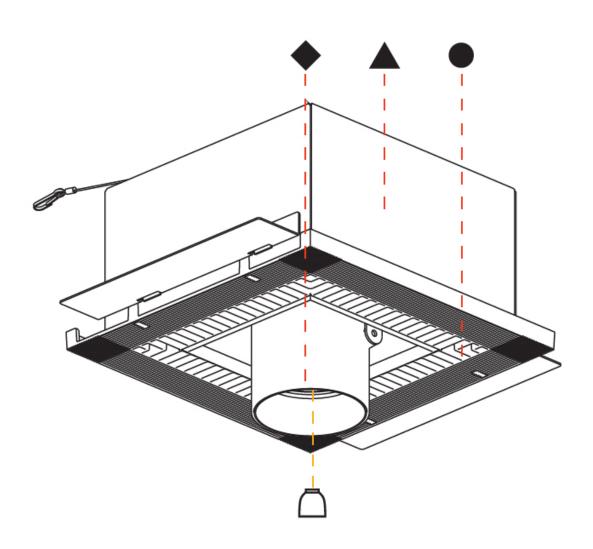




# **IMAGINE SQUARE TRIMLESS**

A35401-

| PROJECT   |  |
|-----------|--|
| ТҮРЕ      |  |
| SPECIFIER |  |
| QUANTITY  |  |
| DATE      |  |







# **IMAGINE SQUARE AURA TRIMLESS**

| Δ3          | 5 | 4 | ١7 | <b>'</b> _ |
|-------------|---|---|----|------------|
| <b>A</b> .3 |   |   | ,, | _          |

base number

Temperature (Diamond)

(Triangle)

Options

1.To build a product code in our configurator select the specify button on the base model # product page

2. To build a manual product code on this datasheet choose from the options listed below in blue font and add the suffix to the base model #

### **GENERAL**

Series: Imagine

Subseries: Imagine Square Aura

Brand: Prolicht

Division: Architectural

Mounting Type: Trimless

Mounting Location: Ceiling

Subcategory: Spots

**PHYSICAL** 

Shape: Square

Length (mm): 220

Length (in): 8 11/16

Width (mm): 220

Width (in): 8 11/16

Height (mm): 174

Height (in):  $6\frac{7}{8}$ 

Ceiling Thickness (mm): 10 / 12.5 / 15 / 25 / 30

Ceiling Thickness (in): 3/8 or 1/2 or 9/16 or 1 or 1 3/16

Min. Recessing Depth (mm): 145

Min. Recessing Depth (in):  $5^{11}/_{16}$ 

Light Distribution: Adjustable / Direct

Weight (kg): 2.888

Weight (lbs): 6.35

Fixture Finish: SSR / BKV / CWI / CRY / HAB / LAG / UFT / ITA / RUA / RUR / MIC / FTG / MYG / TWT / LOD / PUS / FRO / FUP / KIA / POP / BLS / SPG / MEY / GOH / GUM / CHC / COM / ABZ / JAG

Fixture Material: Aluminum Die Cast

Cut-out Measurements: 225mm / 8 7/8" x 225mm / 8 7/8"

Upon Request: Unique Sizes

### **ELECTRICAL**

Lamp Type: LED (Zhaga Standard)

Input Wattage (W): 19.3 + 2.6

Total Output Wattage (W): 16.5 + 2.2

Dimming: Tri-Mode (Non-Dimming and Phase Dimming (120Vac only) and 0-10V Dimming)

Driver Included: No

Driver Location: Remote

Driver Type: Constant Current & Constant Voltage - Universal

Driver Class: Class 2

Input Voltage (V): 120 - 277

Output Voltage (V): 24

Constant Current (MA): 500

Number of LEDs: 2

Color Temperature (°K): 2700 / 3000 / 4000

Max. Delivered Lumen (lm): 1540 / 1580 / 1690

CRI: >90 CRI

Lamp Life (hrs): 50000

**Upon Request: Special Color Temperature** 

Reflector°: 20 / 40 / 60

Adjustability: Rotational 355°; Tilt 45°

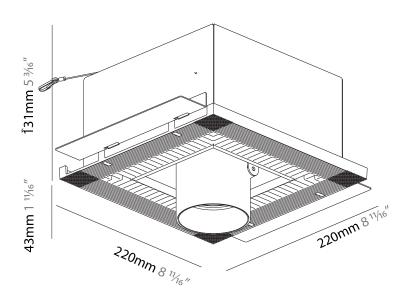
Upon Request: Special Beam Angles

### **RATINGS AND CERTIFICATIONS**

Eartified By: Certified for North American Standardsww.zaneen.com



























## **IMAGINE**

COLOR FINISH CHART

| PROJECT   |  |  |  |
|-----------|--|--|--|
| TYPE      |  |  |  |
| SPECIFIER |  |  |  |
| QUANTITY  |  |  |  |
| DATE      |  |  |  |

### **Fixture Finish**



**Digital:** Not all screens are calibrated the same, and therefore, colors will appear differently between screens. **Physical:** When texture is involved, there will be variations in color, character and tone within a product series and between product families.

**Gun Metal:** No Gun Metal finish is alike. It combines a mixture of transparent and black color particles which ensures a highly individual effect and no luminaire being identical. **Champagne Cream, Copper Mine, Ancient Bronze + Jazz Gold:** These finishes have slight fading from specific powder coating production. Each luminaire will slightly vary.





## **IMAGINE**

| PROJECT   |
|-----------|
| ТҮРЕ      |
| SPECIFIER |
| QUANTITY  |
| DATE      |
| QUANTITY  |

# **LEGEND**

| П             |  | _         |  | $\bigcirc$   | special LED (upon request) RGB_RGBW_tunable  |
|---------------|--|-----------|--|--------------|--|
|               | floor-mounted  | ¥         | pivotable  | ⊛            | special LED (upon request) RGB, RGBW, tunable,<br>gold+, meat+, art+, fashion+                 |
| 7             | wall and ceiling: recessed and surface mounted               | S         | rotating   | 0            | warm dim / natural dimming LED   |
| $\uparrow$    | ceiling-mounted and wall-mounted                             | Œ         | illuminate tilted  | 0            | rechargeable battery powered   |
| $\rightarrow$ | wall-mounted   | I         | color of suspension cable                                    | THESE        | fixture with natural vivid LED (upon request)  |
| Y             | omni-directional light distribution                          | ↓         | length of suspension cable                                   | CRI          | color rendering index  |
|               | direct light distribution                                    |           | reflector degree selection                                   | <b>(K)</b>   | color temperature  |
| X             | direct/indirect light distribution                           | s s       | super spot   | (LM)         | lumen (luminous flux)  |
| Y             | indirect light distribution                                  | *         | lens   | ₩ <u></u>    | efficacy (lumens per watt)   |
|               | asymmetric light distribution                                | $\otimes$ | lens pack  | UGR          | Unified Glare Rating (UGR) range from 5-40   |
| X             | aura light distribution                                      | 0         | shine ring   | *            | marine grade (AISI 316 stainless steel)  |
| R             | round wall or ceiling cut-out                                | 0         | integrated shine ring with diffuser                          | 3            | walk on  |
| 7             | square wall or ceiling cut-out                               |           | free individual colors 01-29                                 | <b>②</b>     | drive on   |
| 4             | the supplied jig specifies the cutout dimensions             | Ĉ         | individual colors: 00 (free of charge), 01-25 (extra charge) | DSC          | Dark Sky Compliance  |
| <b>□+,</b> +  | minimum distance (meters) lamp - object                      | <b>•</b>  | luminaire part to be colored (F1)                            | Ġ            | Americans with Disabilities Act (less than 4" off the wall located between 27"-84" from floor) |
| $\hat{\pm}$   | recessed depth   | lack      | luminaire part to be colored (F2)                            |              | lamp protected against explosion   |
| <b></b>       | ceiling thickness in mm                                      |           | luminaire part to be colored (F3)                            |              | blown glass using traditional methods by master glass blower                                   |
| 1             | ceiling thickness selection                                  |           | luminaire part to be colored (F4)                            | <b>♦</b> ®   | acoustic material  |
|               | dimmable DP (phase), DV (0-10V), DD (dali), DS (step-dim)    | •         | luminaire part to be colored (F5)                            |              | protection class I, protection insulation  |
| <b>₹</b>      | included or excluded LED driver/transformer/<br>control gear | •         | color of 3-circuit adaptor                                   |              | protection class II, protection insulation   |
| 8             | separately switchable  | $\odot$   | indirect diffuser  | . <b>(1)</b> | ETL Certified to UL and CSA Standards  |
| <b>9</b>      | sensor   | O         | direct diffuser  | ։ (Մ) ու     | UL Certified to UL and CSA Standards   |
|               | remote control   | 1         | ball-proof (upon request)                                    | <b>(1)</b>   | CSA Certified to UL and CSA Standards  |
| 9             | available upon request                                       | 0         | accessory  | <b>(Z</b> )  | Certified for North American Standards   |

## **IP RATING**

| IP20 | protected against ingress of solid bodies greater than 12.5mm (finger)  |
|------|---|
| IP33 | protected against ingress of solid bodies greater than 2.5mm<br>protected against sprays of water up to 60 degrees from the vertical (rain)   |
| IP40 | protected against ingress of solid bodies greater than 1mm (wire) no protection against the ingress of moisture                               |
| IP43 | protected against ingress of solid bodies greater than 1mm (wire) protected against sprays of water up to 60 degrees from the vertical (rain) |
| IP44 | protected against ingress of solid bodies greater than 1mm (wire) protected against water splashed from all directions                        |
| IP54 | protected against limited ingress of dust (wet rooms/covered outdoor areas) protected against water splashed from all directions              |
| IP65 | protected against ingress of dust protected against jets of water   |
| IP66 | protected against ingress of dust<br>protected against powerful jets of water or heavy seas   |
| IP67 | protected against ingress of dust protected against immersion of water between 15cm - 1m for 30 minutes                                       |
| IP68 | protected against ingress of dust protected against immersion of water under pressure for long periods  |

## **IK RATING**

above the surface)

|      | anaphotic (in the College of the Col |
|------|--|
| IK02 | protected against 0.2 joules impact (equivalent to 0.25kg mass dropped from 80mm above the surface)  |
| ІКОЗ | protected against 0.35 joules impact (equivalent to 0.25kg mass dropped from 140mm above the surface)  |
| IK04 | protected against 0.5 joules impact (equivalent to 0.25kg mass dropped from 200mm above the surface)   |
| IK05 | protected against 0.7 joules impact (equivalent to 0.25kg mass dropped from 280mm above the surface)   |
| IK06 | protected against 1 joules impact (equivalent to 0.25kg mass dropped from 400mm above the surface)   |
| IK07 | protected against 2 joules impact (equivalent to 0.5kg mass dropped from 400mm above the surface) $$   |
| IKOB | protected against 5 joules impact (equivalent to 1.7kg mass dropped from 300mm above the surface) $$   |
| IK09 | protected against 10 joules impact (equivalent to 5.0kg mass dropped from 200mm above the surface)   |

protected against 20 joules impact (equivalent to 5.0kg mass dropped from 400mm above the surface)

protected against 0.14 joules impact (equivalent to 0.25kg mass dropped from 56mm